Sharda International School (Class – II) Holiday Homework (2022-2023)

| Name: | Date |
|----------|----------|
| Roll No: | Section: |

This is the time I was waiting for And finally it has come A long break from school, To enjoy the summer fun. Holidays are Jolly days To simply laze around To learn something new each day And become smarter every way.



| Note: Summer Vacation | ns from to | |
|------------------------------|------------|--|
| School will reopen on _ | | |

ENGLISH

Punctuation

Q1."Pedro the Parrot needs help putting the correct punctuation at the end of each sentence Help him complete each sentence by adding a period (.), exclamation point (!) Or Question Mark (?)."

| l. When is your birthday | - |
|-----------------------------------|---|
| 2. I love ice cream | - |
| 3. My favorite subject is writing | - |
| 4. Sam walks to school | - |
| 5. How for con you run | - |
| 6. The dog is in the dog house | - |
| 7. What is the title of the book | - |
| 8. We had pizza for lunch | - |
| 9. May I have a glass of water | - |
| 10. The cot jumped on the fence | - |
| | |



3.

VERBS

Q2. Target: to identify and use verbs. Circle the verbs in the word bank."

| Feeds | horse | pointed | coke napping |
|------------------|----------------|----------|---------------|
| Coot re | ad laughing | grow u | mbrella shoot |
| Plays football s | ing dance walk | fly walk | |
| Pumpkin jur | np swim | | |
| | | | |

| 1. The children _ | at the movie. | |
|-------------------|-------------------------------|--|
| 2. Max | a game on the computer." | |
| 3.The baby is | • | |
| 4. The farmer | the animals. | |
| 5. I | picture for my Mum. | |
| 6. I like to | in the sea. | |
| 7. I | my favorite book every night. | |
| 8. Birds | in the sky. | |
| 9. I can | higher than a Kangaroo. | |

| Q3 Directions: Write a noun in the blanks to complete the sentences. 1. A was barking all night long. 2. We drove to town in a 3. I live in a white on main Street. 4. My taught me how to write in cursive. 5. We go to the to buy food and clothes. 6. You can check out two books from the 7. The delivered a letter to our house. 8. She plays the in music class. 9. had a piece of for lunch. 10. We went to the and played football. Plural Nouns Plural Nouns A plural noun names one person, place, or thing. Add an s to many singular nouns to make them plural. Add es to singular nouns that end with sh, ch, x, z, and s to make them plural. Q4. Directions: Write the plural forms of the nouns below. 1. dish 2. Goat 3. peach 4. book 5. chair 6. box 7. door 8.bus 9. stove 10. Lunch 11. brush 12. Light 13. sink 14. Lamp 15. porch 16. frame Q5. Imagine you went on a dream destination holiday trip. Write about your experience on the trip. | | Nouns | |
|----------------------------------------------------------------------------------------------------------------------------------------------------------------------------------------------------------------------------------------------------------------------------------------------------------------------------------------------------------------------------------------------------------------------------------------------------------------------------------------------------------------------------------------------------------------------------------------------------------------------------------------------------------------------------------------------------------------------------------------------------------------------------------------------------------------------------------------------------------------------------------------------------------------------------------------------------------------------------------------------|--------------------|-----------------------------------------------------|-----------|
| 1. A was barking all night long. 2. We drove to town in a 3. I live in a white on main Street. 4. My taught me how to write in cursive. 5. 5. We go to the to buy food and clothes. 6. You can check out two books from the 7. The delivered a letter to our house. 8. She plays the in music class. 9. had a piece of for lunch. 10. We went to the and played football. Plural Nouns "A singular noun names one person, place, or thing. A plural noun names more than one person, place or thing. Add an s to many singular nouns to make them plural. Add es to singular nouns that end with sh, ch, x, z, and s to make them plural." Q4. Directions: Write the plural forms of the nouns below. 1. dish 2. Goat 3. peach 4. book 5. chair 6. box 7. door 8. bus 9. stove 10. Lunch 11. brush 12. Light 13. sink 14. Lamp 15. porch 16. frame Q5. Imagine you went on a dream destination holiday trip. Write about | Q3 Directions: V | Vrite a noun in the blanks to complete | the |
| 2. We drove to town in a 3. I live in a white on main Street. 4. My taught me how to write in cursive. 5. We go to the to buy food and clothes. 6. You can check out two books from the 7. The delivered a letter to our house. 8. She plays the in music class. 9. had a piece of for lunch. 10. We went to the and played football. Plural Nouns "A singular noun names one person, place, or thing. A plural noun names more than one person, place or thing. Add an s to many singular nouns to make them plural. Add es to singular nouns that end with sh, ch, x, z, and s to make them plural." Q4. Directions: Write the plural forms of the nouns below. 1. dish 2. Goat 3. peach 4. book 5. chair 6. box 7. door 8.bus 9. stove 10. Lunch 11. brush 12. Light 13. sink 14. Lamp 15. porch 16. frame | sentences. | | |
| 3. I live in a white on main Street. 4. My taught me how to write in cursive. 5. We go to the to buy food and clothes. 6. You can check out two books from the 7. The delivered a letter to our house. 8. She plays the in music class. 9. had a piece of for lunch. 10. We went to the and played football. Plural Nouns Plural Nouns A plural noun names one person, place, or thing. Add an s to many singular nouns to make them plural. Add es to singular nouns that end with sh, ch, x, z, and s to make them plural." Q4. Directions: Write the plural forms of the nouns below. 1. dish 2. Goat 3. peach 4. book 5. chair 6. box 7. door 8. bus 9. stove 10. Lunch 11. brush 12. Light 13. sink 14. Lamp 15. porch 16. frame 0. Q5.Imagine you went on a dream destination holiday trip. Write about | 1. A was bark | ing all night long. | |
| 4. My | | | |
| 5.We go to the | | | _ |
| 6. You can check out two books from the 7. The | _ | _ | 5. |
| 7. The delivered a letter to our house. 8. She plays the in music class. 9. had a piece of for lunch. 10. We went to the and played football. Plural Nouns "A singular noun names one person, place, or thing. A plural noun names more than one person, place or thing. Add an s to many singular nouns to make them plural. Add es to singular nouns that end with sh, ch, x, z, and s to make them plural." Q4. Directions: Write the plural forms of the nouns below. 1. dish 2. Goat 3. peach 4. book 5. chair 6. box 7. door 8.bus 9. stove 10. Lunch 11. brush 12. Light 11. brush 12. Light 11. sink 14. Lamp 15. porch 16. frame 16. frame Q5.Imagine you went on a dream destination holiday trip. Write about | 5.We go to the | to buy food and clothes. | |
| 8. She plays the in music class. 9. had a piece of for lunch. 10. We went to the and played football. Plural Nouns "A singular noun names one person, place, or thing. A plural noun names more than one person, place or thing. Add an s to many singular nouns to make them plural. Add es to singular nouns that end with sh, ch, x, z, and s to make them plural." Q4. Directions: Write the plural forms of the nouns below. 1. dish 2. Goat 3. peach 4. book 5. chair 6. box 7. door 8.bus 9. stove 10. Lunch 11. brush 12. Light 13. sink 14. Lamp 15. porch 16. frame | 6. You can check o | out two books from the | |
| Plural Nouns "A singular noun names one person, place, or thing. A plural noun names more than one person, place or thing. Add an s to many singular nouns to make them plural. Add es to singular nouns that end with sh, ch, x, z, and s to make them plural." Q4. Directions: Write the plural forms of the nouns below. 1. dish | 7. Thed | elivered a letter to our house. | |
| Plural Nouns "A singular noun names one person, place, or thing. A plural noun names more than one person, place or thing. Add an s to many singular nouns to make them plural. Add es to singular nouns that end with sh, ch, x, z, and s to make them plural." Q4. Directions: Write the plural forms of the nouns below. 1. dish | 8. She plays the | in music class. | |
| Plural Nouns "A singular noun names one person, place, or thing. A plural noun names more than one person, place or thing. Add an s to many singular nouns to make them plural. Add es to singular nouns that end with sh, ch, x, z, and s to make them plural." Q4. Directions: Write the plural forms of the nouns below. 1. dish 2. Goat 3. peach 4. book 5. chair 6. box 7. door 8.bus 9. stove 10. Lunch 11. brush 12. Light 13. sink 14. Lamp 15. porch 16. frame | | | |
| "A singular noun names one person, place, or thing. A plural noun names more than one person, place or thing. Add an s to many singular nouns to make them plural. Add es to singular nouns that end with sh, ch, x, z, and s to make them plural." Q4. Directions: Write the plural forms of the nouns below. 1. dish 2. Goat 3. peach 4. book 5. chair 6. box 7. door 8. bus 9. stove 10. Lunch 11. brush 12. Light 13. sink 14. Lamp 15. porch 16. frame | 10. We went to the | and played football. | |
| "A singular noun names one person, place, or thing. A plural noun names more than one person, place or thing. Add an s to many singular nouns to make them plural. Add es to singular nouns that end with sh, ch, x, z, and s to make them plural." Q4. Directions: Write the plural forms of the nouns below. 1. dish 2. Goat 3. peach 4. book 5. chair 6. box 7. door 8. bus 9. stove 10. Lunch 11. brush 12. Light 13. sink 14. Lamp 15. porch 16. frame | | | |
| "A singular noun names one person, place, or thing. A plural noun names more than one person, place or thing. Add an s to many singular nouns to make them plural. Add es to singular nouns that end with sh, ch, x, z, and s to make them plural." Q4. Directions: Write the plural forms of the nouns below. 1. dish | | | |
| A plural noun names more than one person, place or thing. Add an s to many singular nouns to make them plural. Add es to singular nouns that end with sh, ch, x, z, and s to make them plural." Q4. Directions: Write the plural forms of the nouns below. 1. dish 2. Goat 3. peach 4. book 5. chair 6. box 7. door 8. bus 9. stove 10. Lunch 11. brush 12. Light 13. sink 14. Lamp 15. porch 16. frame | | Plural Nouns | |
| Add an s to many singular nouns to make them plural. Add es to singular nouns that end with sh, ch, x, z, and s to make them plural." Q4. Directions: Write the plural forms of the nouns below. 1. dish 2. Goat 3. peach 4. book 5. chair 6. box 7. door 8. bus 9. stove 10. Lunch 11. brush 12. Light 13. sink 14. Lamp 15. porch 16. frame | | "A singular noun names one person, place, or thing. | |
| Add es to singular nouns that end with sh, ch, x, z, and s to make them plural." Q4. Directions: Write the plural forms of the nouns below. 1. dish 2. Goat 3. peach | - | | |
| Q4. Directions: Write the plural forms of the nouns below. 1. dish 2. Goat 3. peach 4. book 5. chair 6.box 7. door 8.bus 9. stove 10. Lunch 11. brush 12. Light 13. sink 14. Lamp 15. porch 16. frame | | , - | olural." |
| 1. dish 2. Goat 3. peach 4. book 5. chair 6.box 7. door 8.bus 9. stove 10. Lunch 11. brush 12. Light 13. sink 14. Lamp 15. porch 16. frame | | , | |
| 1. dish 2. Goat 3. peach 4. book 5. chair 6.box 7. door 8.bus 9. stove 10. Lunch 11. brush 12. Light 13. sink 14. Lamp 15. porch 16. frame | O4 Directions W | wite the planel forms of the pound below | |
| 3. peach 4. book 5. chair 6.box 7. door 8.bus 9. stove 10. Lunch 11. brush 12. Light 13. sink 14. Lamp 15. porch 16. frame | _ | | |
| 5. chair 6.box 7. door 8.bus 9. stove 10. Lunch 11. brush 12. Light 13. sink 14. Lamp 15. porch 16. frame Q5.Imagine you went on a dream destination holiday trip. Write about | 2 | | |
| 7. door 8.bus 9. stove 10. Lunch 11. brush 12. Light 13. sink 14. Lamp 15. porch 16. frame | 5 aboin | <i>(</i> 1 | |
| 9. stove 10. Lunch 11. brush 12. Light 13. sink 14. Lamp 15. porch 16. frame Q5.Imagine you went on a dream destination holiday trip. Write about | | | |
| 11. brush 12. Light 13. sink 14. Lamp 15. porch 16. frame Q5.Imagine you went on a dream destination holiday trip. Write about | 0 -4 | | |
| 15. porch 16. frame Q5.Imagine you went on a dream destination holiday trip. Write about | | | |
| 15. porch 16. frame Q5.Imagine you went on a dream destination holiday trip. Write about | 13. sink | 14. Lamp | |
| · · · · · · · · · · · · · · · · · · · | 15. porch | 16. frame | |
| | | | |
| | | | |
| your experience on the trip. | 051 | , , , , , , , , , , , , , , , , , , , , | •4 |
| | | · · · · · · · · · · · · · · · · · · · | ite about |
| | | · · · · · · · · · · · · · · · · · · · | ite about |
| | | · · · · · · · · · · · · · · · · · · · | ite about |

Q6. Look at the picture and create your own story Q7. Make a thin four line notebook and do cursive writing one page daily. Q8. Name me.


a. The

_____ are very sweet.

| b. A | lays |
|----------------------------|-----------------------------------------|
| c. A | is a beautiful flower. |
| d. I like | |
| Q9. Unscramble the letters | below to form the words you thought of. |
| 1. I N K S | |
| 2. P U C | |
| 3. R J A | |
| 4. N O O S P | |

5. U K R C T _____

प्र10 खाली सीढियों में महीनों के नाम लिखे



प्र11 दस पत्रे सुलेख पतली कॉपी मे करें


प्र12 नीचे लिखे वाक्यों में संज्ञा भरिये:

| १ आम_ | फल है |
|-----------|---------------------|
| ۲ | _ आगरा में है |
| ३ बन्दर | खा रहा है |
| 8 | _मेज पर रखी है |
| ५ दादी जी | े गयी है |
| Ę | रंगों का त्यौहार है |

प्र 13 अपना चित्र चिपकाकर आपने बारे में पांच वाक्य लिखें

| 0 2 | | |
|------------------|-------------|--|
| प्र 14 मिलानकरें | | |
| देव | गायक | |
| नौकर | देवी | |
| गायिका | नौकरानी | |
| मोर | हथिनी | |
| | | |
| हाथी | मोरनी | |
| | | |

प्र 15 चित्र को देखकर वाकय बनाइए



MATHEMATICS

Q16.Fill in the numbers that comes after the given numbers

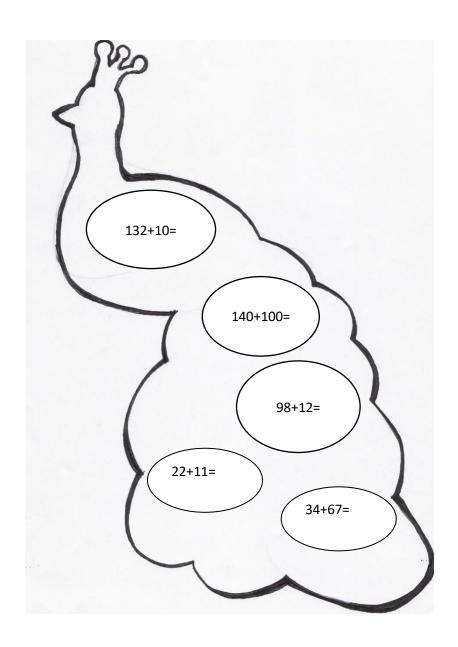


Q17. Fill in the missing numbers



Q18. Write the number and number names of the following:

| 1. | 2 tens and 5 | ones: | |
|------|--------------|-----------------|-------|
| 2. | 4 tens and 6 | ones: | |
| 3. | 2 hundreds 3 | 3 tens and 1 on | es: |
| 4. | 2 hundreds | 1 tens and 1 on | e: |
| Q19. | . Expand the | following: | |
| 1. | 143: | | _ |
| 2. | 829: | | |
| 3. | 704: | | |
| 4. | 207: | | _ |
| Q20. | Place value: | | |
| 1. | 78= | _tens + | _ones |
| 2. | 67= | _tens + | _ones |
| 3. | 34= | _tens + | _ones |
| 4. | 56= | _tens + | _ones |
| 5. | 23= | _tens + | _ones |
| 6. | 98= | _tens + | _one |
| 7. | 76= | _tens + | _ones |
| | | | |



EVS

Q22. Arrange the following animals according to the place where they live:

CROW, LION, FISH, OCTOPUS, TIGER, PARROT, CROCODILE, BEES, SPARROW, ZEBRA, DOG, TURTLE

| LAND | WATER | AIR |
|------|-------------|-----|
| | | |
| | | |
| | | |
| | | |

Q23.Use the clues and find the words in maze and decorate these with different colors.

- a. The food we eat goes here.
- b. We breathe through this.
- c. This tells the body what to do.
- d. It pumps blood to all body parts.
- e. The heart and lungs lies inside this.

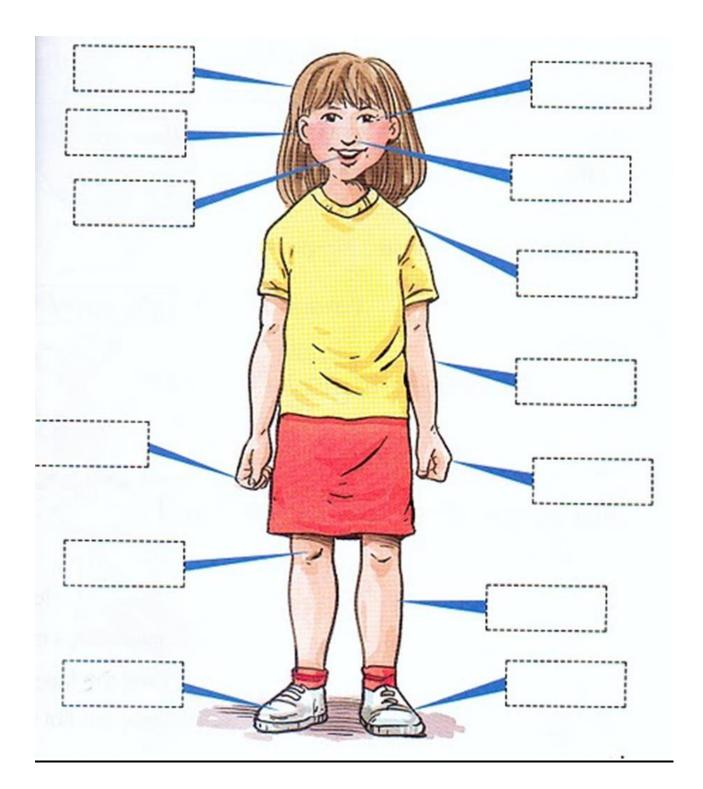
| C | Н | E | S | T | M | K |
|---|---|---|---|---|---|---|
| O | U | G | L | M | T | S |
| В | J | H | E | A | R | T |
| R | О | F | L | S | I | 0 |
| A | D | K | U | W | P | M |
| Ι | E | F | N | D | M | A |
| N | F | S | G | X | C | C |
| V | T | Z | S | D | V | H |

Q24 Lets have some traffic sense. Answer the following in true and false.



- 1. We should obey traffic rules
- 2. We should play with electric wires_____.
- 3. We should never get on or off a moving bus._____
- 4. We should go alone for swimming _____.
- 5. We should play on the road_____

Q25 Name the different parts of the body in the following figure



PROJECT WORK

Roll No-1 to 13

- 1. Collect pictures of any 5 neighbour hood services and make a colourful chart.
- 2. Make a poster on"Swach Bharat Abhiyaan".
- 3. Make a useful thing from best out of waste.
- 4. Make color ful chart of Internal and external Organs of Human Body.

- 1. Collect pictures of National Religious and harvest festival and make a colourful chart.
- 2. Make a poster on Do's and Dont's on safety measures in home and school.
- 3. Make a beautiful chart on sense organs
- 4. Make colourful chart of Means of Transport.

NOTE- Cover all your chart papers with white transparent sheet neatly

ART AND CRAFT

- 1. Do page no 6, 8, 13, 18, 19, 21, 22, 23 in art book.
- 2. Use waste material and make beautiful 3D faces.