

SWAMI VIVEKANAND PUBLIC SCHOOL,
THAPAR COLONY
(SESSION-2023-24)





CLASS- K.G 1



The summer vacation shall begin from 29th May 2023 and will reopen on 5th July. Parents can download the homework from E-care app.

The Holidays' homework given to the students is targeted (aimed) to make them enjoy and learn simultaneously.

Parents can help their child in doing the work, but main purpose is to groom their overall development and make them practice to do self-study and Keep updated with their syllabus.

The long summer break is a time to cherish, celebrate and renew lost habits and bonds.

Regular encouragement, love and extra care will create beautiful memories in your child's mind about the vacation.

STAY HAPPY, FIT AND AWESOME.


Some Holiday Mantras can be followed:-

- Keep a smile on your face and watch your child's transformation .Teach him by embracing every hour, during the day and at night. Without looking forward to the reason to show your love to him. "JUST DO IT."
- * Talk to your child openly, understand the situation and reason. When the child see that his thoughts are reciprocated and understood. He/She learns to share and open up without hesitation.
- ❖ Teach them to keep away all the technology and get with them and enjoy "OUR FAMILY TIME".
 - As we Know "Family comes first" and a family that eats together......smiles together.
- Set time management to accomplish their tasks, even help your child to make the work better by opting good handwriting and making their work (projects) innovative.
- Inculcate the habit of reading newspaper, short story book or any Mythological book.


BONDS ARE STRENGTHENED WHEN REAL INCIDENTS AND EXPERIENCES ARE SHARED AS A IMAGINARY TALE ,THIS ALSO RESULTS TO SHARE LIFE'S LESSONS.

Subject-English

Missing Letters




Write the First Letter of Pictures:-




SWAMI VIVEKANAND PUBLIC SCHOOL, THAPAR COLONY Match the letters with the pictures

Subject-Maths

Write the Missing Numbers in each apple



Write the numbers which comes in between



Before and After

___, 8

2, ___

___, 3

4, ___

___, 4

6,___

. 7

3.

___, 6

9, ___

___, 5

5,___

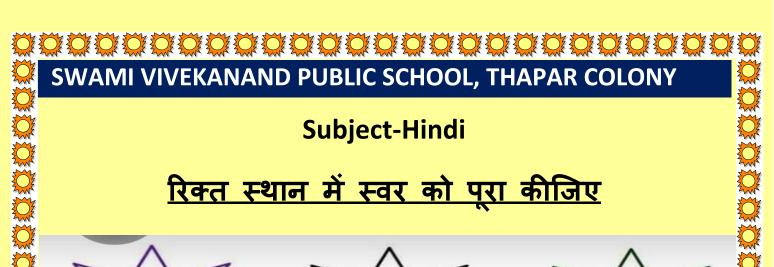
. 2


7,___

, 9

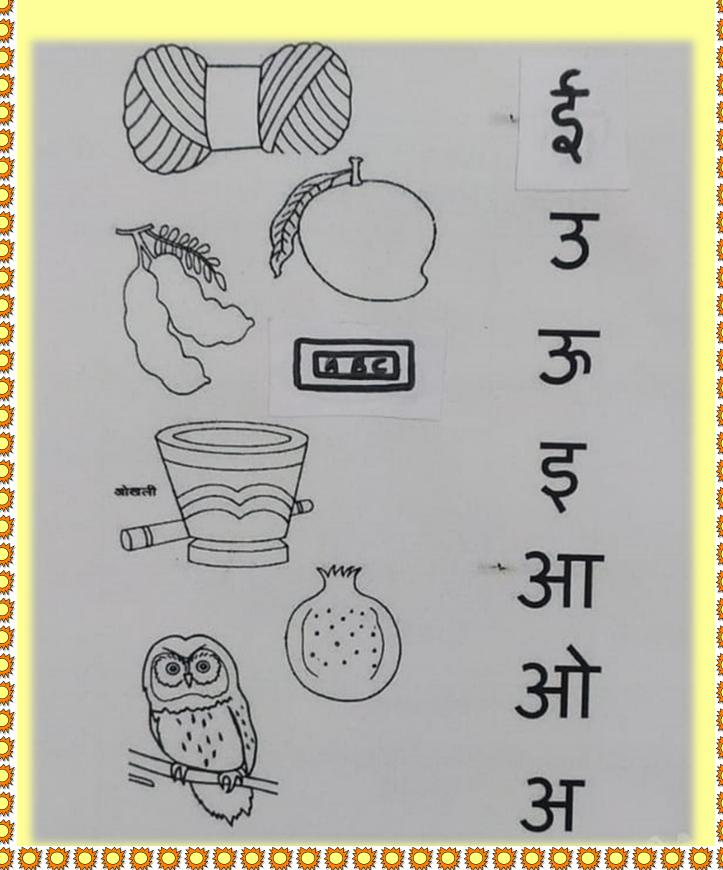
1, ____







मिलान करो और चित्र में रंग भरो



सही अक्षर पर गोला लगाओ

🚢 अ ई ग इ

🦉 आ उ ऊ ड

🥨 इ अ ख ट


ई ऊ ओ ख

🥭 आ उ ऊ इ

🥒 ऊटई इ

General Awareness

Tick the pictures that show good habits



TO THE PART OF THE	Oral Work	
	English (Oral) : A-Z with phonic sound, Rhyme – We See leaves, Families	
W W	Hindi (Oral) : स्वर- अ - अः	***
₩ ₩		W W
Ö	Rhymes: उदय ऊँट , अनोखा मै	
	G.K. Conversation	
	1. What is your name ?	
7000 X	1. What is your hame.	200 A
	Ans: My name is	
***************************************	2. What is the name of your school ?	
W W		W. C.
	Ans:- Swami Vivekanand Public School	
	3. In which class do you study ?	
	Ans:- I study in K.G. 1 Class.	
	raio. I stady in R.a. I Glass.	
***************************************	4. Where do you live ?	****
W W	Ans: I live in Yamuna Nagar	W W
No.	E which cooper is going on 2	W. Control of the con
	5. which season is going on ?	
	Ans:- Summer season is going on.	
Ž.	6. Which type of clothes we wear in summer season ?	ZW.
	Ans:- Cotton Clothes.	***************************************
**************************************	7. Name the "King of Fruits".	W W
	Ans:- Mango is the "King of Fruits".	
	Alis Marigo is the King of Fruits.	
	8. How many days in a week? Name them	
**************************************	Ans:- There are seven days in a week. Monday, Tuesday, Wednesday, Thursday,	
****	Friday, Saturday and Sunday.	**************************************
W W		***

Activities:

Do these activities according to the given Roll numbers

- Make a presentable chart of "Alphabets" in Capital and Small Letters.(Roll No-1 to 3)
- Make a presentable Numbers (counting) Chart 1to 50, showing Tens and Ones (Roll No 4 to 6).
- Make a presentable chart of What comes before and after 1to 50 (Roll No 7 to 9)
- ❖ स्वरो की सहायता से एक संदर सा चार्ट बनाए (रोल न: 10-12)
- ❖ व्यजनों की सहायता से एक स्ंदर सा चार्ट बनाए(रोल न: 13-15)
- ❖ Make a chart of "jungle scene" The pictures of "wild animals" should be pasted or draw neatly (Roll No 16 to 18)
- ❖ Make a "Good Habits" chart for the students to understand and practice (Roll No 19-21)
- ❖ Make a chart of "Body Parts" and label it clearly(Roll No 22 -24)
- ❖ Draw or paste the pictures of "Junk V/S Healthy Food" on a colourful chart paper to tell the students about the importance of healthy diet.(Roll No 25-28)

